

Advanced Materials

Araldite[®] 420 A/B

Structural Adhesives

ARALDITE[®] 420 A/B

Two component epoxy adhesive system

Key properties	Very high lap shear a	and peel strength					
	 Bonds a wide variety of materials (metal, composite and thermoplastics) Good moisture resistance Extremly tough and resilient adhesive 						
escription	ARALDITE [®] 420 A/B is a two	o-component room ten	nperature curing, epoxy	adhesive paste of hig	h strength and		
	toughness.Performances can be enhanced by post-curing at elevated temperature. It is suitable for bonding a wide variety of metals, ceramics and many other substrates in common use.						
roduct data							
	Property		Araldite 420 A	Araldite 420 B	Mixed Adhesive		
	Colour (visual) (A112)*		Yellow	Blue	Dark green		
	Specific gravity		1.2	1.0	approx. 1.1		
	Viscosity at 25 $^{\circ}$ C (A93) (Pa.s)*		100-300	0.6-1.4	35-45		
	Lapshear strength at 23 $^{\circ}$ (A501)*		-	-	> 30 MPa		
	Pot Life (100 gm at 25°C)				Ca. 60 min		
	* Specified data are on a analysed on a regular ba warranted unless if specific	asis and is given for					
Processing	Pretreatment						
	The strength and durability of a bonded joint are dependent on proper treatment of the surfaces to be bonded.						
	At the very least, joint surfaces should be cleaned with a good degreasing agent such as acetone, iso-propanol (for						
	plastics) or other proprietary degreasing agents in order to remove all traces of oil, grease and dirt.						
	Low grade alcohol, gasoline (petrol) or paint thinners should never be used.						
	The strongest and most durable joints are obtained by either mechanically abrading or chemically etching ("pickling")						
	the degreased surfaces. Abrading should be followed by a second degreasing treatment						
	Mix ratio	Parts by w	eight	Parts by volume			
	Mix ratio Araldite 420 A	Parts by wa	eight	Parts by volume 100			

the aid of the tool recommended by Huntsman Advanced Materials

Application of adhesive

The resin/hardener mix is applied with a spatula, to the pretreated and dry joint surfaces. A layer of adhesive 0.05 to 0.10 mm thick will normally impart the greatest lap shear strength to the joint. The joint components should be assembled and clamped as soon as the adhesive has been applied. An even contact pressure throughout the joint area will ensure optimum cure.

Mechanical processing

Specialist firms have developed metering, mixing and spreading equipment that enables the bulk processing of adhesive.

We will be pleased to advise customers on the choice of equipment for their particular needs.

Equipment maintenance

All tools should be cleaned with hot water and soap before adhesives residues have had time to cure. The removal of cured residues is a difficult and time-consuming operation.

If solvents such as acetone are used for cleaning, operatives should take the appropriate precautions and, in addition, avoid skin and eye contact.

Typical times to minimum shear strength

Temperature	°C	23	40	60	100
Cure time to reach	hours	7.5			
LSS > 1N/mm ²	minutes		100	35	< 5
Cure time to reach	hours	11	2	1	
LSS > 10N/mm ²	minutes				20

LSS = Lap shear strength.

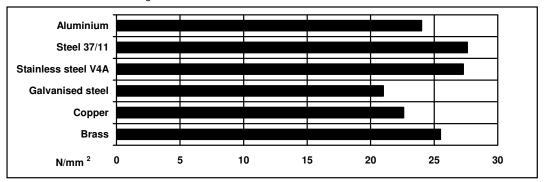
 Typical cured
 Unless otherwise stated, the figures given below were all determined by testing standard specimens made by lapjointing 114 x 25 x 1.6 mm strips of aluminium alloy. The joint area was 12.5 x 25 mm in each case.

 The figures were determined with typical production batches using standard testing methods. They are provided solely as technical information and do not constitute a product specification.

Note: The data in this edition is based on recent retesting of the product.




Average lap shear strengths of typical metal-to-metal joints (ISO 4587) (typical average value)



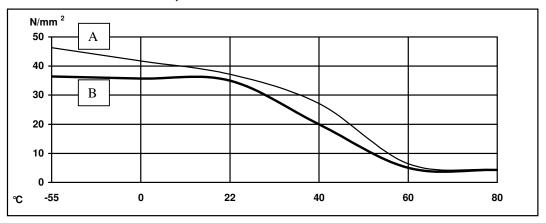
Cured for 16 hours at 40°C and tested at 23°C Pretreatment - Sand blasting

Average lap shear strengths of typical plastic-to-plastic joints (ISO 4587) (typical average value)



Cured for 16 hour at 40°C and tested at 23°C. Pretreatment - Lightly abrade and alcohol degrease.

Lap shear strength versus temperature (ISO 4587) (typical average values)



A: Cure: 4 hours at 50°C B: cure: 7 days at RT



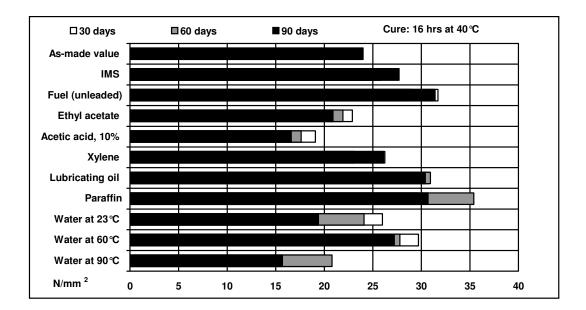
Glass transition temperature (ISO 6721) (typical average value)

Cure: 16 hours at 40 °C

56°C by DMA

Lap shear strength versus immersion in various media (typical average values)

Unless otherwise stated, L.S.S. was determined after immersion for 30,60 and 90 days at 23°C



Tensile strength at 23°C (ISO 527)	(typical average value)	29 MPa
E-modulus		1495 MPa
Elongation at break		4.6 %
Shore Hardness (D scale) (ISO 868/03)	(typical average value)	
Cure 16 hours/ 40°C , tested at 23°C,		75 D
50%RH		
Shear modulus G'(ISO 6721)	(typical average value)	
Cure: 16 hours/ 40°C		
	-20°C - 1.00 GPa	
	0°C - 880 MPa	
	23°C - 730 MPa	
	60°C - 74 MPa	
	90°C - 5.5 MPa	



Storage

ARALDITE[®] 420A and Araldite[®] 420 B may be stored at room temperature provided the components are stored in sealed containers. The expiry date is indicated on the label.

Handling precautions

Caution

Our products are generally quite harmless to handle provided that certain precautions normally taken when handling chemicals are observed. The uncured materials must not, for instance, be allowed to come into contact with foodstuffs or food utensils, and measures should be taken to prevent the uncured materials from coming in contact with the skin, since people with particularly sensitive skin may be affected. The wearing of impervious rubber or plastic gloves will normally be necessary; likewise the use of eye protection. The skin should be thoroughly cleansed at the end of each working period by washing with soap and warm water. The use of solvents is to be avoided. Disposable paper - not cloth towels - should be used to dry the skin. Adequate ventilation of the working area is recommended. These precautions are described in greater detail in the Material Safety Data sheets for the individual products and should be referred to for fuller information.

Huntsman Advanced Materials warrants only that its products meet the specifications agreed with the user. Specified data are analysed on a regular basis. Data which is described in this document as 'typical' or 'guideline' is not analysed on a regular basis and is given for information purposes only. Data values are not guaranteed or warranted unless if specifically mentioned.

The manufacture of materials is the subject of granted patents and patent applications; freedom to operate patented processes is not implied by this publication.

While all the information and recommendations in this publication are, to the best of Huntsman Advanced Material's knowledge, information and belief, accurate at the date of publication, nothing herein is to be construed as a warranty, whether express or implied, including but without limitation, as to merchantability or fitness for a particular purpose. In all cases, it is the responsibility of the user to determine the applicability of such information and recommendations and the suitability of any product for its own particular purpose.

The behaviour of the products referred to in this publication in manufacturing processes and their suitability in any given end-use environment are dependent upon various conditions such as chemical compatibility, temperature, and other variables, which are not known to Huntsman Advanced Materials. It is the responsibility of the user to evaluate the manufacturing circumstances and the final product under actual end-use requirements and to adequately advise and warn purchasers and users thereof.

Products may be toxic and require special precautions in handling. The user should obtain Safety Data Sheets from Huntsman Advanced Materials containing detailed information on toxicity, together with proper shipping, handling and storage procedures, and should comply with all applicable safety and environmental standards.

Hazards, toxicity and behaviour of the products may differ when used with other materials and are dependent on manufacturing circumstances or other processes. Such hazards, toxicity and behaviour should be determined by the user and made known to handlers, processors and end users.

Except where explicitly agreed otherwise, the sale of products referred to in this publication is subject to the general terms and conditions of sale of Huntsman Advanced Materials LLC or of its affiliated companies including without limitation, Huntsman Advanced Materials (Europe) BVBA, Huntsman Advanced Materials Americas Inc., Huntsman Advanced Materials (UAE) FZE, Huntsman Advanced Materials (Guangdong) Company Limited, and Huntsman Advanced Materials (Hong Kong) Ltd.

Huntsman Advanced Materials is an international business unit of Huntsman Corporation. Huntsman Advanced Materials trades through Huntsman affiliated companies in different countries including but not limited to Huntsman Advanced Materials LLC in the USA and Huntsman Advanced Materials (Europe) BVBA in Europe.

All trademarks mentioned are either property of or licensed to Huntsman Corporation or an affiliate thereof in one or more, but not all, countries.

Copyright © 2012 Huntsman Corporation or an affiliate thereof. All rights reserved



Huntsman Advanced Materials (Switzerland) GmbH Klybeckstrasse 200 4057 Basel Switzerland

Tel: +41 (0)61 299 11 11 Fax: +41 (0)61 299 11 12

www.huntsman.com/advanced_materials Email: advanced materials@huntsman.com